

FARM/TRUST MANAGER PLUS

FOR WINDOWS

The Complete Management Information System (MIS) for the Farm Management Professional

Here is the MIS that farm managers have been asking for ... and one that extends FBS Systems' leadership in this singular market. Two proven FBS programs – *TransAction Plus* and *Crop Audit Plus* – were combined to create the Windows version of Farm/Trust Manager Plus. All the special features from the DOS version were added (see below). F/TM Plus for Windows hones the unique expertise in automated reporting, cash management and marketing functions that has proved so valuable to managers of large cropland tracts or other farm properties.

- Automatic interest to client
- Checking account swept to zero daily
- Pooled funds for maximum interest
- Cash balances to farm daily
- Fast tax summaries (Schedule 4835)
- Automatic 1099's
- Automatic inventory reductions
- Automatic management fees
- Rental real estate
- To do (tickler) file
- Fast budgets

- Easy cost basis tracking
- Easy bulk purchasing
- Long descriptions
- Reports extract owner part if multiple owners are involved
- MICR checks use one form (Laser printer required)
- Keeps inventories as assets at market value
- ASCII mainframe link
- Multi-user ready (local network or remote offices via Internet)

Setting up Farm/Trust Manager Plus

Farm Trust Manager Plus collects and manages information you're probably already keeping in numerous unlinked systems.

You begin by identifying banks, farms, farm managers, farm operators, farm owners and common vendors. Next, you define the relationships between these components. Once this is done, the built-in F/TM intelligence takes over—greatly simplifying data entry and automating internal calculations and reporting.

Farm/Trust Manager Plus includes 2 to 3 days of onsite training with your office staff.



Field	Value	Field	Value
Number	12	Transfer Ledger Account	289 Transfer Ldgr Acct
Description	Mars Estate Farm	Interest Ledger Account	361 Interest Income
Fiscal Month (MM)	1 = January	Fee Schedule	2 7% GROSS IN&f
Trust Number			
Legal Description		OWNER	PERCENT
Legal Description		Sandra Opel	16.6667
Total Acres	1,230	Deb Brush	25.0000
Value per Acre	2,550	Cathy Smith	25.0000
Owner's Share of Crops	100.00	Ronald Barts	16.6667
Acres of Corn	620	William Barts	16.6667
Acres of Soybeans	610		
Acres of Wheat	0		
Acres of Other Crops	0		
FSA Corn Yield	145		
FSA Soybeans Yield	47		
FSA Wheat Yield	0		
FSA Yield of Other Crop	0		
Primary Owner	Deb Brush		
Manager	Frank Dishman		
First Operator	Bruce Zebra		
Second Operator	** none **		
Checking Account	5 Dishman Ag		
Sweep/Interest Account	10 Dishman CHK		
Second Interest Account	×× none ××		

The Farm Setup Screen defines relationships between farms, owners, managers and accounts.

Daily activity with Farm/Trust Manager

- The farm management staff opens the mail and attaches a copy of a coding form to each invoice and deposit.
- Farm managers complete the coding or clerical staff can load the information and prepare approval copies for the farm managers to edit and approve.
- The clerical staff complete the daily entry and produce internal reports for management. (The Daily Balance report will be the minimum report for the day.)
- The total clerical time for 100 farms averages 1 to 1½ hours daily and includes entering information and running daily reports for management and quarterly reports for the clients.

Funds management

Farm/Trust Manager Plus automates pooled funds management. All funds may be kept in one bank account, yet the F/TM keeps precise daily inventories of cash by farm. This permits accurate automatic interest calculations by farm from daily interest rates to eight places left of the decimal point. If money is managed by a third-party funds manager, the monthly interest income is automatically assigned to each farm, based on that farm's daily inventory of cash.

Cash information by farm can be reported daily. This report displays four columns of information per farm, bank balance of the interest-bearing account, bank balances of the checking account, accrued management fees, and the total of adjusted bank balances.

Banking regulations in several states do not permit checks to be written from an interest-bearing account. In those states, a checking account can be run parallel to the interest bank account and an automatic sweep will move funds to zero-out the checking account.

<u>Inventory management</u>

All bins and storage centers are set up by location and capacity. Crop is harvested to its storage bin by farm, by crop, and by crop year. Stored inventories are automatically relieved as deposits are recorded.

An inventory commodity-pricing module can pool partial contracts and do accounting for these

forward-priced contracts. Remaining inventory can be globally re-priced at current market value for a specific day.

Bulk-purchasing deliveries of seed, fertilizer and chemicals are inventoried in a convenient, systematic way that even accommodates expanded tenant use of this purchasing group.

Easy bulk purchasing requirements

Within reason, the events in agriculture repeat from year to year. A purchasing requirement report can be produced by scanning prior year purchases. This report, with amendments for the current year provides an exceptionally fast way to prepare bulk purchasing requirements. Surface operators frequently add their own requirements to capture bulk pricing. These additional requirements are easily tracked in Farm/Trust Manager.

Fast Budgeting

Monthly or quarterly budgets can be created from last year's actual information and are stored in an Excel format that can be included in monitoring reports.

Other Property

Rental real estate, racing-horse limited partnerships, oil wells and coal interests are just a few of the other properties managed in Farm/Trust Manager.

Reports for managers and clients

Over 35 basic reports, with user-selected versions of each report, give an impressive reporting agenda within the standard product.

Using standard Windows features you will be able to generate modified versions of existing reports, including different fonts, font sizes and column widths. When you move the report the way you want it, you will be able to save it as a print "macro".

Tax information

Schedule "F", 1099s and 4835s are standard. Magnetic tape reporting is available for large-volume filers.

Schedule "F" & 4835 information is also produced for the clients.

One check form for all banks

Farm management clients frequently bring their banking relationships as a part of the deal.

Changing check forms in the printer is a timeconsuming task. This software will drive a laser printer with MICR code fonts. That means that the printer will print the entire check on blank stock. The printer will print addresses, logos, the MICR code and approved signatures right along with the usual financial information that all checks contain.

Management fees automatic

All unique management fees are tracked by farm. Gross fees, net fees and any other fee agreement is handled automatically.

Tickler (TO DO) file can

This reminder file can be established by farm. Editing will permit changes at any time. It will roll repeating items forward into the future year.

Networks and multiple sites

Farm/Trust Manager Plus for Windows offers full record-locking and security for multiple work stations and sites using Windows NT, Windows 2000, Windows XP, Novell, Terminal Server or Citrix Metaframe.

Integrated trust information

When the trust department has proprietary software, the farm management information from

Farm/Trust Manager Plus is expandable to the mainframe trust software. This permits consolidated reporting for bank management and client tax information. Files will be provided to your bank data processing manager's specifications.

Records to field level

Today's access to global on-the-go yield data can export to field records. Regulated pesticides are required by field for the five consecutive years in some states.

All the standard Crop Audit Plus features, including all costs, harvest and labor can be traced to the individual field by crop and by crop year. This includes the ability to keep EPA records that meets the individual operating standards.

With Crop Audit Plus for Windows, we are now able to link with Precision Farming GIS records.

Customization

If your requirements demand anything not covered in the standard product, our development team will be pleased to quote your special needs.

Farm/Trust Manager Plus for Windows is an open "database" that can be accessed through applications such as Microsoft Access or Crystal Reports.

NO BUSINESS TOO LARGE

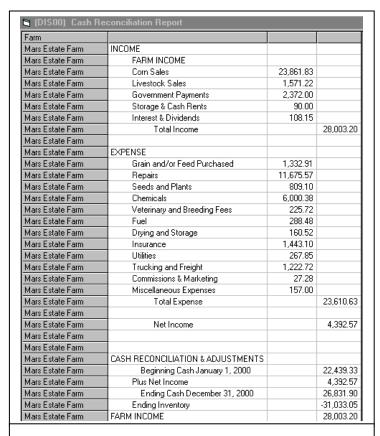
50 Farm	100 Farm	250 Farm	500 Farm	1000 Farm	2500 Farm
2 days	3 days	3 days	3 days	3 days	4 days
Training	Training	Training	Training	Training	Training
\$5,795	\$8,695	\$13,495	\$17.695	*	*

Above price includes a single data input location. >>*Call for a price quote on multiple keyboards and multiple sites<<

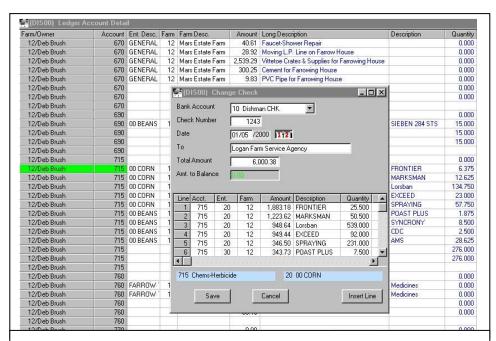
Add \$699 for VIP Support or \$1299 for Corporate support

Schedule a free demo over the web or call for a demo version CD.


CALL: 1-800-437-7638



Cash Reconciliation Report by Farm and Owner.



FTM Plus automatically allocates trust percentages and permits "drill down" to the original entry from within reports.



Cash / Income / Ledger Detail by primary owner

(Page 1)



	Farm Account Statement	
	as of 6/30/2004	
		Page 1
	Ruth & Sam Fox Farm	
Farm Mgmt Fees		
03/31/2004	Test Bank & Trust 7% of gross income January-March, 2004	1,471.75
	7% of gloss income January-March, 2004 Total	1,471.75
Drying		
01/07/2004	Feeds Inc Drying 5,107.36 bu 2003 corn @ \$.03/bu	168.11
	Total	168.11
Storage		
01/07/2004	Feeds Inc Storing 1,800 bu 2003 corn @ \$.13/bu	234.00
	Total	234.00
Insurance		
06/10/2004	\$1,000,000 general liability insurance through 2/1/05	37.41
	Total	37.41
Distrib to Owner		
02/27/2004	Sam Fox	-16,000.00

Cash / Income / Ledger Detail by primary owner

(Page 3)

			Test Agri	cultural	Services	
Income Statemen	nt				Date 10/27/2004 at 11:26 AM	Page 1
Start of year: 01/01 Period: 01/01 Cash/Tax Report	/2004		arms: nterprises:	104A01 Ruth & Sam Fox 0-zzzzzz		
	Current Period	Period % of Tot.	Current YTD	YTD % of Tot.		
INCOME Corn Cash Rent Interest Income TOTAL INCOME	7,560.73 13,447.00 24.82 21,032.55	35.95 63.93 0.12	7,560.73 13,447.00 24.82 21,032.55	35.95 63.93 0.12		
EXPENSES Farm Mgmt Fees Drying Storage Insurance TOTAL EXPENSES	1,471.75 168.11 234.00 37.41 1,911.27	77.00 8.80 12.24 1.96	1,471.75 168.11 234.00 37.41 1.911.27	77.00 8.80 12.24 1.96		
NET INCOME	19,121.28		19,121.28			

Income Statement by any combination of farm and owner

Test Agricultural Services										
To: Ruth & Sam Cox Farm										
Re: Ruth & Sam Fox Date: October 27, 2004										
INCOME										
Corn	7,560.73									
Cash Rent	13,447.00									
Interest Income	24.82									
Total Income	21,032.55									
EVERNOE										
EXPENSE Farm Mgmt Fees	1,471.75									
Drying	168.11									
Storage	234.00									
Insurance	37.41									
Total Expense	1,911.27									
Net Income	19,121.28									
destruction of Statisticals	and discontinuous									
CASH RECONCILIATION & ADJU	STMENTS									
Beginning Cash January 1										
Net Income	19,121.28									
Distrib to Owner	-16,000.00									
Ending Cash October 31,	2004 4,425.67									

Cash Reconciliation by any combination of farm and owner

	-	Test Agricultu	ıral Servi	ces	
Trial Balance				Date 10	/27/2004 at 11:
Start of year: 01/01/2004	Period: 01/01/:	2004 to 12/31/200	94 Prof	it Centers: 104	IA01
Acc	et. Desc.	Beg. Bal.	Period	End. Bal.	
.1 305 330 361	INCOME Corn Cash Rent Interest Income TOTAL INCOME	0.00 0.00 0.00 0.00	7,560.73 13,447.00 24.82 21,032.55	7,560.73 13,447.00 24.82 21,032.55	
.2 600 770 785 790	EXPENSES Farm Mgmt Fees Drying Storage Insurance TOTAL EXPENSES	0.00 0.00 0.00 0.00 0.00	1,471.75 168.11 234.00 37.41 1,911.27	1,471.75 168.11 234.00 37.41 1,911.27	
10 193	ASSETS Test Pooled Chk'g Retained Coop \$\$ TOTAL ASSETS	1,304.39 0.00 1,304.39	3,121.28 1,500.00 4,621.28	4,425.67 1,500.00 5,925.67	
.4 219	LIABILITIES Accr Mgmt Fees TOTAL LIABILITY	0.00 0.00	0.52 0.52	0.52 0.52	
.5 288 294 298	EQUITY Accr Fee Offset Distrib to Owner Retained Earnings TOTAL EQUITY	0.00 0.00 1,304.39 1,304.39	-0.52 -16,000.00 1,500.00 -14,500.52	-0.52 -16,000.00 2,804.39 -13,196.13	
	NET CHANGE	0.00	0.00	0.00	

Trial Balance by farm

-						
				Agricultural Services		
		Pe		count Statement /01/2004 to 06/30/2004		-
Farm: 104A01	1 Ruth & S		IUU U 17	01/2004 to 00/30/2004		Page 1
V (2000) - 1000 (2000) (2000 (2000)	t server a cross over					3 -
	Date of	Payee/	Acct.	Funds F	Funds	Cash/Inv.
Farm	Date of Trans.	Customer	Code		eived	Balance
Ruth & Sam Fox				Beginning Cash Balance		1,304.39
Ruth & Sam Fox Ruth & Sam Fox	01/07/2004	Feeds Inc	305		60.73	8,463.01
Ruth & Sam Fox Ruth & Sam Fox			785	600 bu 2003 corn @ \$2.27/bu, 900 bu @ \$2.18 & 1,800 bu Storage 234.00	1 (W \$2.5t	5/Du iess \$
Ruth & Sam Fox				Storing 1,800 bu 2003 corn @ \$.13/bu		
Ruth & Sam Fox			770	Drying 168.11		
Ruth & Sam Fox				Drying 5,107.36 bu 2003 corn @ \$.03/bu		
Ruth & Sam Fox Ruth & Sam Fox	01/30/2004	Test Pooled Chk'g	361	Interest Income	6.31	8,469.32
Ruth & Sam Fox	01/30/200	Test Fooled Cling	50.	interest income	0.51	0,400.02
Ruth & Sam Fox	02/27/2004	Test Pooled Chk'g	361	Interest Income	6.47	8,475.79
Ruth & Sam Fox	20/07/2004	S	204	200	20.00	= 504.04
Ruth & Sam Fox Ruth & Sam Fox	02/27/2004	Sam Fox	294	Distrib to Owner -16,0 Distribution of surplus farm account funds	00.00	-7,524.21
Ruth & Sam Fox				Distribution of surplus farm account failes		
Ruth & Sam Fox	03/01/2004		330		147.00	5,922.79
Ruth & Sam Fox				2004 cash rent payment		
Ruth & Sam Fox Ruth & Sam Fox	03/31/2004	Test Pooled Chk'g	361	Interest Income	4.56	5,927.35
Ruth & Sam Fox Ruth & Sam Fox	U3/3 1/2004	Test Pooled Onk 9	301	Interest income	4.56	5,927.30
Ruth & Sam Fox	03/31/2004	Test Bank & Trust	600	Farm Mgmt Fees 1,471.75		4,455.60
Ruth & Sam Fox				7% of gross income January-March, 2004		
Ruth & Sam Fox Ruth & Sam Fox	04/30/2004	Test Pooled Chk'g	361	Interest Income	3.99	4,459.59
Ruth & Sam Fox	04/30/2004	rest rooted Cliky	301	interest income	3.33	4,400.00
Ruth & Sam Fox	05/28/2004	Test Pooled Chk'g	361	Interest Income	3.49	4,463.08
Ruth & Sam Fox						
Ruth & Sam Fox Ruth & Sam Fox	06/10/2004		790	Insurance 37.41 \$1,000,000 general liability insurance through 2/1/05		
Ruth & Sam Fox				\$1,000,000 general hability insurance through 2/1/05		
Ruth & Sam Fox				Totals 1,911.27 5,0	32.55	
Ruth & Sam Fox	06/30/2004			Ending Cash Balance		4,425.67
Puth & Sam Fov						

Standard Modified Account Statement by farm/owner/bank account.

										Page 1
Farm	Date of Trans.	Payee/ Payor	Check/ Deposit	Acct. Code	Description Qua	antity	Price/ Unit	Funds Disbursed	Funds Received	Account Balance
Ruth & Sam Fox					Beginning Cash Balance					1,304.39
Ruth & Sam Fox	01/07/2004	Feeds Inc	0	305	Corn				7,560.73	8,463.01
Ruth & Sam Fox					600 bu 2003 corn @ \$2.27/bu, 900 bu @ \$2.18 & 1	1,800 bu	@ \$2.	36/bu less \$8	3.25 cco less \$	3.02 GIFP
Ruth & Sam Fox			0	785	Storage		=	234.00		
Ruth & Sam Fox					Storing 1,800 bu 2003 corn @ \$.13/bu					
Ruth & Sam Fox			0	770	Drying			168.11		
Ruth & Sam Fox					Drying 5,107.36 bu 2003 corn @ \$.03/bu					
Ruth & Sam Fox	01/30/2004	Test Pooled Chk'g	INT	361	Interest Income				6.31	8,469.32
Ruth & Sam Fox	02/27/2004	Test Pooled Chk'g	INT	361	Interest Income				6.47	8,475.79
Ruth & Sam Fox	02/27/2004	Sam Fox	11251	294	Distrib to Owner				-16,000.00	-7,524.21
Ruth & Sam Fox					Distribution of surplus farm account funds					
Ruth & Sam Fox	03/01/2004		0	330	Cash Rent				13,447.00	5,922.79
Ruth & Sam Fox	***************************************		0.0000000000000000000000000000000000000	THE PERSON NAMED IN COLUMN 1	2004 cash rent payment				V100707701000011	
Ruth & Sam Fox	03/31/2004	Test Pooled Chk'g	INT	361	Interest Income				4.56	5,927.35
Ruth & Sam Fox	03/31/2004	Test Bank & Trust	11429	600	Farm Mgmt Fees			1,471.75		4,455.60
Ruth & Sam Fox					7% of gross income January-March, 2004					
Ruth & Sam Fox	04/30/2004	Test Pooled Chk'g	INT	361	Interest Income				3.99	4,459.59
Ruth & Sam Fox	05/28/2004	Test Pooled Chk'g	INT	361	Interest Income				3.49	4,463.08
Ruth & Sam Fox	06/10/2004		11890	790	Insurance	The state of the s		37.41		
Ruth & Sam Fox					\$1,000,000 general liability insurance through 2/1/0			TO CONTRACT OF THE PARTY.	100710000000000000000000000000000000000	
Ruth & Sam Fox						tals		1,911.27	5,032.55	707777000000000000000000000000000000000
Ruth & Sam Fox	06/30/2004				Ending Cash Balance					4,425.67
Ruth & Sam Fox										

Cash Only Modified Account Statement by farm/owner/bank account.

				Te	st Agricultura	al Services					
					Account Sta						
			S4-								
				erioc	01/01/2004	to 06/30/2004					
Farm: 104	Δ01 Rut	h & Sam Fox									Page 1
runn. 104	AUI ITA	in a bann rox									i age i
	Date of	Payee/	Check/	Acct.				Price/	Funds	Funds	Account
Farm	Trans.	Payor	Deposit	Code		Description	Quantity	Unit	Disbursed	Received	Balance
Ruth & Sam Fox						Beginning Cash Balance					1.304.39
Ruth & Sam Fox	01/01/2004	Opening Balance	0	193	Retained Coop \$\$	United Ret. Cash			1.500.00 *		1,304.39
Ruth & Sam Fox	01/01/2001	opening balance	ŏ	298	Retained Earnings	United Ret. Cash			1,000.00	1.500.00 *	1,001.00
Ruth & Sam Fox	01/07/2004	Feeds Inc	ō	305	Corn					7.560.73	8,463,01
Ruth & Sam Fox	19/11/20/11/20		200	100000	600 bu 2003 corn @	2 \$2.27/bu, 900 bu @ \$2.1	8 & 1.800 b	u @ \$2.3	36/bu less \$8.		
Ruth & Sam Fox			0	785	Storage	3 3 3 3			234.00		
Ruth & Sam Fox					Storing 1,800 bu 20	03 corn @ \$.13/bu					
Ruth & Sam Fox			0	770	Drying				168.11		
Ruth & Sam Fox						2003 corn @ \$.03/bu					
Ruth & Sam Fox	01/07/2004	Feeds Inc	0	219	Accr Mgmt Fees	mgmt fee				529.25 *	8,463.01
Ruth & Sam Fox			0	288	Accr Fee Offset	mgmt fee				-529.25 *	
Ruth & Sam Fox	01/30/2004	Test Pooled Chk'g	INT	361	Interest Income					6.31	8,469.32
Ruth & Sam Fox	01/30/2004	Test Pooled Chk'g	INT	219	Accr Mgmt Fees	mgmt fee				0.44 *	8,469.32
Ruth & Sam Fox	00/07/000/	T . D . I . D . I	INT	288	Accr Fee Offset	mgmt fee				-0.44 *	0 /75 70
Ruth & Sam Fox	02/27/2004	Test Pooled Chk'g	INT	361	Interest Income					6.47	8,475.79
Ruth & Sam Fox Ruth & Sam Fox	02/27/2004	Test Pooled Chk'g	INT INT	219 288	Accr Mgmt Fees Accr Fee Offset	mgmt fee mgmt fee				0.45 * -0.45 *	8,475.79
Ruth & Sam Fox	02/27/2004	Sam Fox	11251	294	Distrib to Owner	mgmt ree				-16.000.00	-7,524.21
Ruth & Sam Fox	02/2//2004	Salli Fux	11231	254		us farm account funds				-10,000.00	-1,324.21
Ruth & Sam Fox	03/01/2004		0	330	Cash Rent	us farm account funds				13.447.00	5,922.79
Ruth & Sam Fox	00/01/2001			000	2004 cash rent pay	ment				10,441.00	0,022.10
Ruth & Sam Fox	03/01/2004		0	219	Accr Mgmt Fees	mgmt fee				941.29 *	5,922.79
Ruth & Sam Fox			ő	288	Accr Fee Offset	mgmt fee				-941.29 *	
Ruth & Sam Fox	03/31/2004	TRANSFER	0	219	Accr Mgmt Fees	wash fees				-1,471.75 *	5,922.79
Ruth & Sam Fox			0	288	Accr Fee Offset	wash fees				1,471.75 *	
Ruth & Sam Fox	03/31/2004	Test Pooled Chk'g	INT	361	Interest Income					4.56	5,927.35
Ruth & Sam Fox	03/31/2004	Test Pooled Chk'g	INT	219	Accr Mgmt Fees	mgmt fee				0.32 *	5,927.35
Ruth & Sam Fox		The second of the second of	INT	288	Accr Fee Offset	mgmt fee				-0.32 *	
Ruth & Sam Fox	03/31/2004	Test Bank & Trust	11429	600	Farm Mgmt Fees				1,471.75		4,455.60
Ruth & Sam Fox	04/00/005	T . D . I . I O		004		January-March, 2004				0.00	4 450 55
Ruth & Sam Fox	04/30/2004	Test Pooled Chk'g	INT	361	Interest Income					3.99	4,459.59
Ruth & Sam Fox Ruth & Sam Fox	04/30/2004	Test Pooled Chk'g	INT INT	219 288	Accr Mgmt Fees	mgmt fee				0.28 * -0.28 *	4,459.59
Ruth & Sam Fox	05/28/2004	Test Pooled Chk'q	INT	361	Accr Fee Offset Interest Income	mgmt fee				3.49	4,463.08
Ruth & Sam Fox	05/28/2004	Test Pooled Chk'g	INT	219	Accr Mamt Fees	mamt fee				0.24 *	4,463.08
Ruth & Sam Fox	03/20/2004	rest i doled clik g	INT	288	Accr Fee Offset	mamt fee				-0.24 *	+,+05.00
Ruth & Sam Fox	06/10/2004		11890	790	Insurance	gt 166			37 41	-0.24	
Ruth & Sam Fox	53/10/2004		11000	100		liability insurance through	2/1/05		57.71		
Ruth & Sam Fox					+ . ,500,000 general	moundine unough	Totals		1.911.27	5.032.55	
Ruth & Sam Fox	06/30/2004					Ending Cash Balance			.,	0,002.00	4,425.67
Ruth & Sam Fox						•					8
ruth & Sam Fox											

All Entries Modified Account Statement by farm/owner/bank account.

Farm	Date of Trans.	Payee/ Payor	Check/ Deposit	Acct. Code		Description	Quantity	Price/ Unit	Funds Disbursed	Funds Received	Acco Balar
Ruth & Sam Fox						Beginning Cash Balance					1,304.
Ruth & Sam Fox	01/01/2004	Opening Balance	0	193	Retained Coop \$\$	United Ret. Cash			1,500.00 *		1,304
Ruth & Sam Fox			0	298	Retained Earnings	United Ret. Cash					-
Ruth & Sam Fox	01/07/2004	Feeds Inc	0	305	Corn					7,560.73	8,463
Ruth & Sam Fox				-		\$2.27/bu, 900 bu @ \$2.1	18 & 1,800 b	u @ \$2.3		.25 cco less \$3	3.02 GIF
Ruth & Sam Fox			0	785	Storage				234.00		
Ruth & Sam Fox					Storing 1,800 bu 20	03 corn @ \$.13/bu			100.11		
Ruth & Sam Fox			0	770	Drying	2000 - 0 0 00 11			168.11		
Ruth & Sam Fox	04/00/0004	Total Desiral Oblider	INT	361	Interest Income	2003 corn @ \$.03/bu				0.04	0.400
Ruth & Sam Fox Ruth & Sam Fox	01/30/2004 02/27/2004	Test Pooled Chk'g	INT	361	Interest Income					6.31 6.47	8,469 8,475
Ruth & Sam Fox	02/27/2004	Test Pooled Chk'g Sam Fox	11251	294	Distrib to Owner					-16.000.00	-7,524
Ruth & Sam Fox	02/2/1/2004	Sam rox	11251	294		is farm account funds				-10,000.00	-1,524
Ruth & Sam Fox	03/01/2004		0	330	Cash Rent	is fairif account fullus				13,447.00	5,922
Ruth & Sam Fox	03/01/2004		U	330	2004 cash rent pay	ment				13,447.00	3,322
Ruth & Sam Fox	03/31/2004	Test Pooled Chk'a	INT	361	Interest Income	nent				4.56	5,927
Ruth & Sam Fox	03/31/2004	Test Bank & Trust	11429	600	Farm Mgmt Fees				1,471,75	4.00	4,455
Ruth & Sam Fox	00/01/2004	TOOL BUILT OF THUSE	11420			January-March, 2004			1,411.10		4,400
Ruth & Sam Fox	04/30/2004	Test Pooled Chk'g	INT	361	Interest Income	variatity interest, 2004				3.99	4,459
Ruth & Sam Fox	05/28/2004	Test Pooled Chk'q	INT	361	Interest Income					3.49	4,463
Ruth & Sam Fox	06/10/2004		11890	790	Insurance				37.41		
Ruth & Sam Fox				507070	\$1,000,000 general	liability insurance through	2/1/05		ved het id id.		
Ruth & Sam Fox							Totals		1,911.27	5,032.55	
Ruth & Sam Fox	06/30/2004					Ending Cash Balance			10000 10000 10	10m2104 (10 31000)	4,425

No Adjustments Account Statement by farm/owner/bank account.

Balance Sheet		Test Agricultural Services
Description	10/2004	
ASSETS Test Pooled Chk'g Retained Coop \$\$ Total ASSETS	4,425.67 1,500.00 5,925.67	
LIABILITIES Accr Mgmt Fees Total LIABILITIES	0.52 0.52	
EQUITY Accr Fee Offset Distrib to Owner Retained Earnings Net Gain/(Loss) Total EQUITY	-0.52 -16,000.00 2,804.39 19,121.28 5,925.15	
LIABILITIES + OWNER EQUITY	5,925.67	

Balance Sheet by any combination of farm and owner.

As of: 10/27/2004	Reports & S Daily Baland Ending date			Page	1
Farm Name	Money Market	Other Bank Balances	Accrued Fees	Adjusted Funds Available	
104A01 Ruth & Sam Fox 110A99 Larry Dwyer 99	4,425.67 74,497.63	0.00 0.00	0.52 7.12	4,425.15 74,490.51	
TOTALS	78,923.30	0.00	7.64	78,915.66	

Daily Balance Report by any combination of farm / owner / manager.

Test Agricultural Services												
heck Re		20/00/2004					Date 10/26/2004 at 05:17 PM Page 1					
erioa: 0	I/01/2004 to (06/30/2004										
uth & Sa	am Fox											
	Checking A	cct										
Number	Date	Vendor	Acat	Acct Desc.	Amount	Checks	Deposits	Balance	Date Cleared			
lumber	Date		ACCI.	Acci Desc.	Amount	CHECKS	Deposits	0.00	Date Cleared			
0	01/07/2004	Beginning Balance Feeds Inc	305	Corn	7,158.62		7,158.62	7.158.62	01/07/2004			
0		Sweep Funds	5	Test Checking Acct	-7,158.62	7.158.62	7,130.02	0.00	01/07/2004			
11251	02/27/2004		294	Distrib to Owner	16.000.00	16,000.00		-16,000.00	02/27/2004			
11251		Sweep Funds	5	Test Checking Acct	16,000.00	10,000.00	16.000.00	0.00	02/27/2004			
0	03/01/2004		330	Cash Rent	13,447.00		13,447,00	13,447.00	03/01/2004			
0	03/01/2004	Sweep Funds	5	Test Checking Acct	-13,447.00	13,447.00		0.00	03/01/2004			
11429	03/31/2004	Test Bank & Trust	600	Farm Mgmt Fees	1,471.75	1,471.75		-1,471.75	04/06/2004			
11429		Sweep Funds	5	Test Checking Acct	1,471.75		1,471.75	0.00	03/31/2004			
11890	06/10/2004		790	Insurance	37.41	37.41		-37.41	**/**/***			
11890	06/10/2004	Sweep Funds	5	Test Checking Acct	37.41		37.41	0.00	06/10/2004			
		CLEARED				38.077.37	38,114.78	37.41				
		UNCLEARED				37.41	0.00	-37.41				
		TOTALS				38.114.78	38,114,78	0.00				

Test Agricultural Services Check Register Date 10/27/2004 at 09:46 AM Page 1 Period: 01/01/2004 to 06/30/2004 Ruth & Sam Fox 10 Test Pooled Chk'g												
Number	Date	Vendor	Acct	Acct Desc.	Amount	Checks	Deposits	Balance	Date Cleared			
144111201	Date	Beginning Balance	7 1001.	7.000 5000.	, anount	Chicono	Вороско	1,304.39	<u> </u>			
0	01/07/2004	Sweep Funds	10	Test Pooled Chk'g	7.158.62		7.158.62	8,463,01	01/07/2004			
INT	01/30/2004	Test Pooled Chk'g	361	Interest Income	6.31		6.31	8,469,32	01/30/2004			
INT	02/27/2004	Test Pooled Chk'g	361	Interest Income	6.47		6.47	8,475,79	02/27/2004			
11251	02/27/2004	Sweep Funds	10	Test Pooled Chk'g	-16,000.00	16,000.00		-7,524.21	02/27/2004			
0	03/01/2004	Sweep Funds	10	Test Pooled Chk'g	13,447.00	to todayoo program	13,447.00	5,922.79	03/01/2004			
INT	03/31/2004	Test Pooled Chk'g	361	Interest Income	4.56		4.56	5,927.35	03/31/2004			
11429	03/31/2004	Sweep Funds	10	Test Pooled Chk'g	-1,471.75	1,471.75		4,455.60	03/31/2004			
INT	04/30/2004	Test Pooled Chk'g	361	Interest Income	3.99		3.99	4,459.59	04/30/2004			
INT	05/28/2004	Test Pooled Chk'g	361	Interest Income	3.49		3.49	4,463.08	05/28/2004			
11890	06/10/2004	Sweep Funds	10	Test Pooled Chk'g	-37.41	37.41		4,425.67	06/10/2004			
		CLEARED UNCLEARED TOTALS				17,509.16 0.00 17,509.16	20,630.44 0.00 20,630.44	4,425.67 0.00 4,425.67				

Sweep / interest account Check Register.

